Making More From Sheep





Measure to Manage

Hamish Dickson





Session

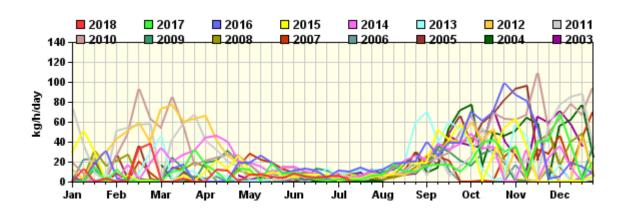
- What is individual animal management?
- Why bother / value proposition
- Technology available and how it works
- Implementation strategies
- Future opportunities
- Questions



Why Bother?

GROSS MARGIN = \$/DSE x Stocking Rate

Maximise net margin per head, or, Stocking rate?









Individual Animal Management

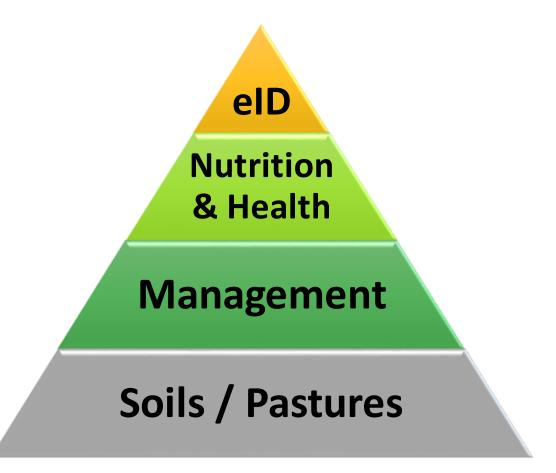
Maximising net return per head requires data!







Not a silver bullet!







Business Targets

- 5 year goals
- Labour efficiency (DSE/FTE), gross margin per DSE, income from wool vs meat (\$/hd), meat:wool ratio, ROI %
- Is there a plan?
 "A goal without a plan is just a wish"
- At what cost / reward?





Value Proposition

Trait	Production level of flock		
	Average	Top 25%	Bottom 25%
Wool traits			
Fleece weight (kg)	4.6	5.3	3.9
Fibre diameter (μm)	20.4	18.9	21.9
Meat traits (crossbred lambs)			
Growth rate (g/day)	284	357	200
Fat depth (mm)	10.6	8.9	12.5
Reproduction			
Lambs weaned per ewe joined	0.86	1.43	0.28
Profitability traits			
Fleece value per ewe (\$)	\$54.00	\$82.00	\$37.00
Carcase value per ewe(\$)	\$33.00	\$56.00	\$12.00

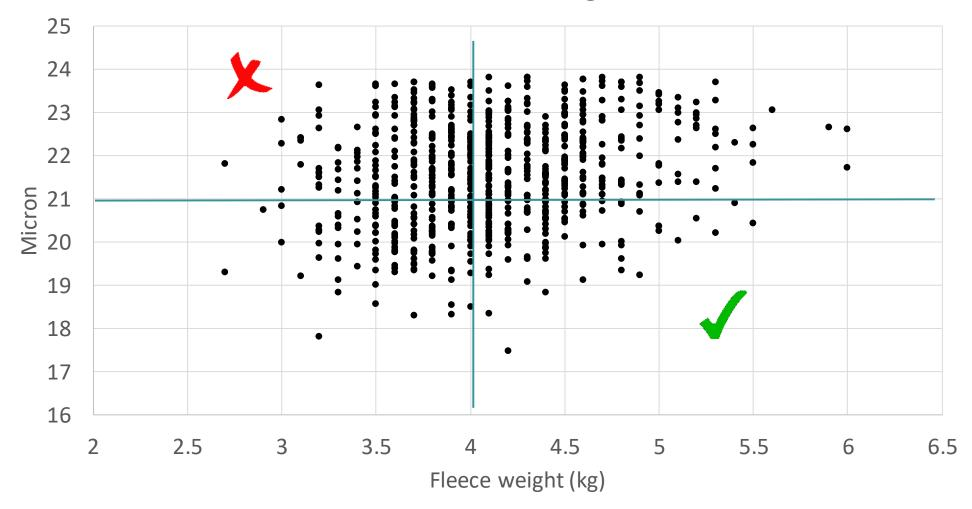
Source: Atkins et al, 2006





Fleece characteristics

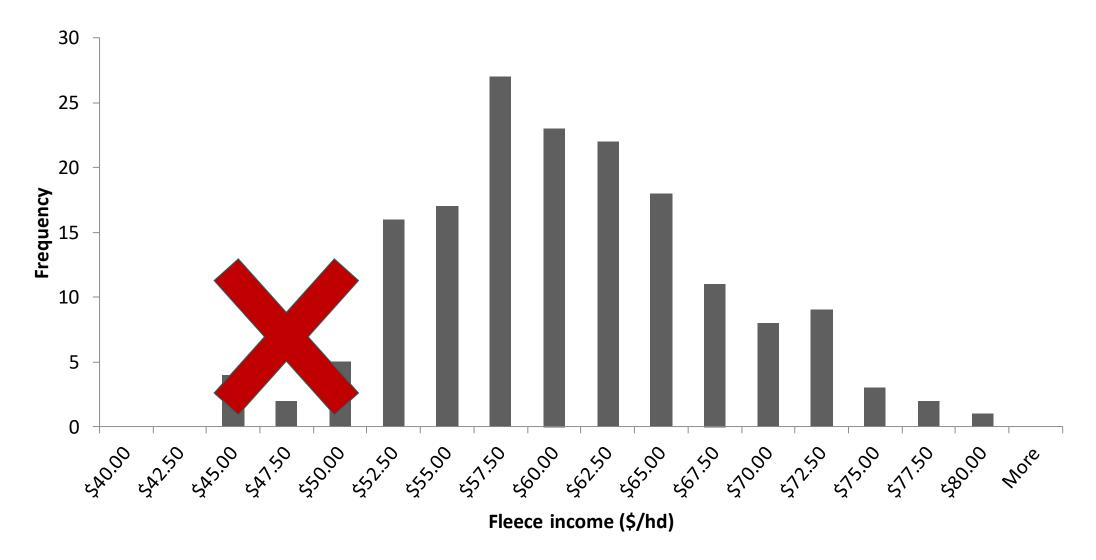
Micron vs fleece weight







Fleece return







TOP 10 EWES (Reproduction)

	Ewe weight (kg)	Total kg lamb weaned	Efficiency (%)	No. of lambs
951 000014405022	60.5	82.5	136%	2
951 000013563061	85.5	109.5	128%	3
951 000015369300	62.5	76	122%	3
951 000013817778	61	73.5	120%	2
951 000009583209	57	66.5	117%	3
951 000014572749	50.5	58.5	116%	2
951 000012255912	56.5	61	108%	1
951 000017547810	61	65	107%	2
951 000017835374	75	79	105%	3
951 000000610830	59.5	61.5	103%	2





Value Proposition

eID (Y/N)	Key selection decisions	Gross margin (\$/ewe)	Net cost / benefit (scenario 1)	Net cost / benefit per 1000 ewes
No	Ewes culled based on age group.	\$135.31	-	-
No	Visual classing + age group	\$136.40	\$1.09	\$1,085.00
	Visual classing + age group. Individual fleece			
Yes	data (FW + FD).	\$137.78	\$2.47	\$2,466.94
	Visual classing + age group. Pregnancy scanned			
Yes (?)	and twice dry ewes culled.	\$142.71	\$7.40	\$7,400.00
	Visual classing + age group. Individual fleece			
	data (FW + FD). Pregnancy scanned and twice			
Yes	dry ewes culled.	\$144.63	\$9.32	\$9,316.94



How?

What is your goal?





More Accurate
Easier
Faster
More likely to happen!















Planning your investment wisely

Sheep CRC course: Using eID for Sheep Management and Breeding

Part A (cont.)				
Record (Trait/Event/Measurement)	Currently Collected Yes/No	Current Method		
WWT	Yes	Scales, Written record		

Part B			
Equipment Required	Estimated Cost	Regularity of use	Could a cont be used?






Data Utilisation

Data is nothing without decisions

Data management

- Excel
- Software

Decision making







Future...

- Feed efficiency
- Feedlot systems
- Carcase data
- eID will be surpassed
- Closed loop systems









Key messages

- Have clear enterprise production goals to guide management strategies and implementation of technology
- Technologies simply provide an efficient and cost effective way of collecting data - must do something with the data for it to be of any use!
- Plan how you will invest in technologies
 - What information will you collect?
 - Do you need to buy equipment to start with?
- Technology isn't a silver bullet

Further information and resources in your booklet



